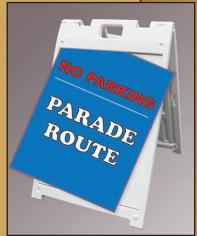
Signicade MDX

- Medium sized version of the popular Signicade[®] Deluxe
 - holds two 18"W x 24"H signs
 - narrow footprint
 - lightweight, 8 lbs.
 - easy to move
- Change signs in seconds
 - Quick-Change[®] feature, signs easily slide in and out
 - no tape, Velcro[®], or screws needed
 - use rigid sign material 3/16" thick or less
- "Stay Tabs" ensure signs stay securely in place
- No maintenance
 - all plastic, use indoors and out
- Can internally weight with sand
- Available in white and black

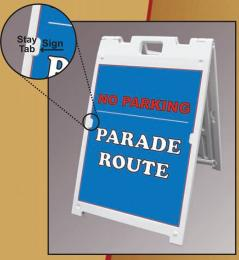








Patented slot design -just slide in a sign



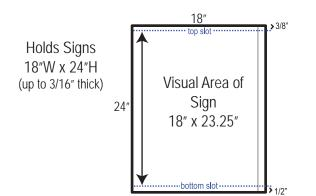
"Stay Tabs" keep sign securely in place

Signicade[®]MDX

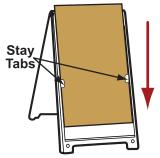
OUTSIDE DIMENSIONS : 31.5"H x 20"W x 2.5"D DIMENSIONS OF RECESSED SIGN AREA: 23.25"H x 18.25"W WEIGHT: 8 lbs.

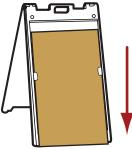
COLORS: White and Black, Custom Colors Available

2 SIGNS PER FRAME

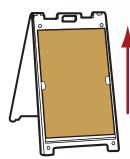


Sign Insertion Instructions:





- 1. Slide sign down through the tabs
- 2. Slide through, pulling sign in front of bottom slot until sign hits the ground



3. Push sign up into top slot





Sand Fill Hole

Each sign frame has two fill holes, one on each half of the frame.

Remove plug from fill hole and fill each hole with dry sand. Shake the sign frame to evenly distribute the sand at the bottom of the frame.

2 lbs. of sand per hole for a total of 4 lbs. per sign frame is recommended.

Play sand is suggested for ease of filling.



4. Slide sign down into bottom slot

MADE IN THE USA US PATENT 7,337,569



It's narrow footprint, makes this a-frame perfect for tight spaces.





Des Plaines, IL 60018 phone (800) 772-0355 fax (847) 966-8074 Plasticade.com