Signicade Deluxe

PLASTICADE®

Change your sign often ... you can do it in seconds

- Change signs in seconds
 - Quick-Change[™] feature, signs easily slide in and out
 - use rigid sign material 3/16" thick or less
- Stay Tabs[™] ensure signs stay securely in place
- No Maintenance
 - all plastic, use indoors and out
- No tape, Velcro[®], or screws needed
 - eliminates fastener damage to signs
- Can internally weight with sand
 - ballasting columns, add sand to each leg
- Hinges lock in open position







Patented slot design -just slide in a sign



Stay Tabs[™] keep signs securely in place



Signicade Deluxe

OUTSIDE DIMENSIONS: 46.125"H x 27"W x 3.125"D

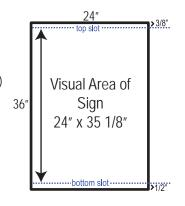
DIMENSIONS OF RECESSED SIGN AREA: 35.125"H x 24.375"W

WEIGHT: 20 lbs.

COLORS: White and Black, Custom Colors Available

2 SIGNS PER FRAME

Holds Signs 24"W x 36"H (up to 3/16" thick)



Sand Ballasting Instructions

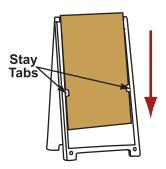


Each sign frame has four fill holes, two on each side of the frame.

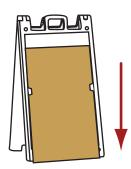
Remove plug from fill hole and fill each hole with sand. 2.5 lbs. of sand per hole for a total of 10 lbs. per sign frame is recommended.

Play sand is suggested for ease of filling.

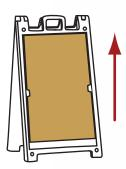
Sign Insertion Instructions:



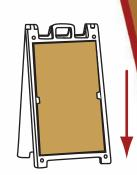
1. Slide sign down through the tabs



2. Slide through, pulling sign in front of bottom slot until sign hits the ground



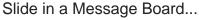
3. Push sign up into top slot



4. Slide sign down into bottom slot

MADE IN THE USA
US PATENT 7,337,569

PLASTICADE®





or a Marker Board...



HDPE

100 Howard Avenue Des Plaines, IL 60018 phone (800) 772-0355 fax (847) 966-8074 Plasticade.com